



# HEPA Filter Module

# **Applications**

Email Air Handling HEPA filter modules are designed for use in critical applications where product or personnel protection requires an environment free of airborne contaminants.

- Operating theatres
- Clean room facilities
- Pharmaceutical manufacture
- Electronics industry
- Food processing
- Optics

#### Description

The HEPA filter module is fully manufactured in Australia to conform with the performance requirements of AS 1386. It comprises a HEPA filter in a galvabond housing with an attractively styled fascia and the option of an integral fan/blower.

#### Construction

**Housing:** constructed from quality galvabond.

Fascia: filter guard is satin polished 304# stainless steel or white painted finish.

Fan: a variable speed direct drive blower that enables airflow adjustment as required.

Filter: HEPA type, strictly conforming with AS 4260.

Power: provided via a single phase 240 V, 10 amp 3 pin plug.

Filter seals: modules can be supplied with either gasket or fluid seal HEPA filters.

#### Performance

Email Air Handling HEPA filters are individually tested on a NATA accredited Hot DOP test rig to AS 4260 and filter efficiency is always guaranteed. To pass inspection each filter must achieve an efficiency of 99.99%.

Modules are individually tested to conform with AS 1386 - sound level not exceeding 62dBA on a free field basis.

#### On-site testing

All HEPA filters shall be tested to AS 1807.6 or 1807.7 by AES Environmental or other NATA accredited laboratory.

# Standard specification

HEPA filter modules shall conform with AS 1386. A NATA accredited laboratory shall test modules and the manufacturer shall provide a certificate showing test results for the purpose of establishing full compliance with AS 1386. Individual HEPA filters shall be tested to AS 4260.

#### Maintenance / service

To ensure conformity with AS 1386, HEPA filter modules should be inspected and tested on site:

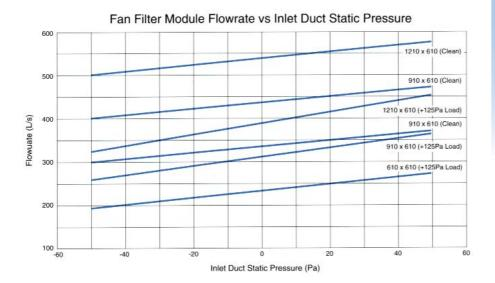
- before use
- on at least an annual basis
- after modification
- after relocation
- when HEPA filter is renewed

#### Installation

HEPA filter modules must be supported independently from the ceiling structure. The module's power supply must be interlocked with the air conditioning unit in such a way as to start the module fan before starting the air conditioner fan.

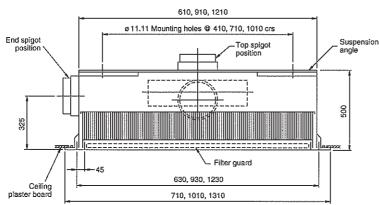


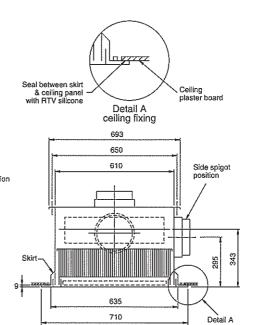
# Performance Data - HEPA filter modules



Low profile fluid seal fanless filter module (Filter accessible from room)





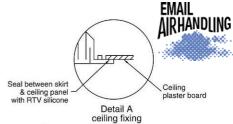


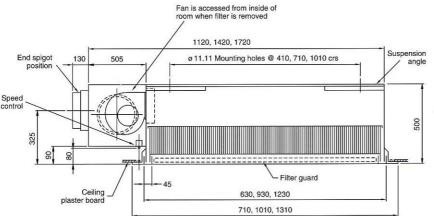
# Engineering data

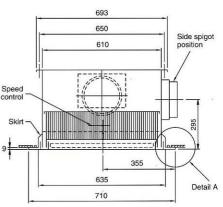
Clean	Filter plenum	Capacity#	Flow	Filter		inal size		Spigot	Spigot	Installed	Part
capacity(L/s)	static press.(Pa)	(AS1386)	direction	seal*	Length	Width	Height	location	dia.(mm)**	weight (kg	ı) number
340	300	175	Supply	Fluid	610	610	500	Side	300	40	1687-1706/1
445	275	272	Supply	Fluid	910	610	500	Side	300	59	1687-1706/2
545	250	370	Supply	Fluid	1210	610	500	Side	300	74	1687-1706/3
340	300	175	Supply	Fluid	610	610	500	End	300	40	1687-1706/4
445	275	272	Supply	Fluid	910	610	500	End	300	59	1687-1706/5
545	250	370	Supply	, Fluid	1210	610	500	End	300	74	1687-1706/6
340	300	175	Supply	Fluid	610	610	500	Top	300	40	1687-1706/7
445	275	272	Supply	Fluid	910	610	500	Тор	300	59	1687-1706/8
545	250	370	Supply	Fluid	1210	610	500	Top	300	74	1687-1,706/9
340	300	175	Supply	Fluid	610	610	500	Side	500Wx200F	1 40	1687-1706/13
445	275	272	Supply	Fluid	- 910	610	500	Side	500Wx200H	f 59	1687-1706/14
545	250	370	Supply	Fluid	1210	610	500	Side	500Wx200H	1 74	1687-1706/15
340	300	175	Supply	Fluid	610	610	500	End	500Wx200H	40	1687-1706/16
445	275	272	Supply	Fluid	910	610	500	End	500Wx200h	l 59	1687-1706/17
545	250	370	Supply	Fluid	1210	610	500	End	500Wx200H	1 74	1687-1706/18
340	300	175	Supply	Fluid	610	610	500	Тор	300Wx300H	l 40	1687-1706/22
445	275	272	Supply	Fluid	910	610	500	Тор	300Wx300H	1 59	1687-1706/23
545	250	370	Supply	Fluid	1210	610	500	Тор	400Wx400F	1 74	1687-1706/24

<sup>#</sup> AS1386 - Capacity @ 0.6m/s face velocity \* Standard petroleum jelly or optional Blu Jel seal. \*\* Round spigots are 130mm long; rectangular spigots, 80mm long. Ceiling opening sizes are 685x685, 985x685, 1285x685.

# Low profile fluid seal fan filter module (Filter, fan and controls accessible from room)





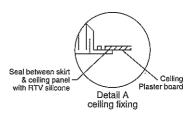


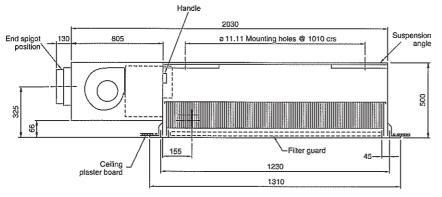
# Engineering data

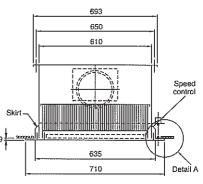
Clean	+125Pa	Capacity#	Flow	Filter	Nominal size (mm)			Spigot	Spigot	Installed	Part
capacity(L/s)	capacity(L/s)	(AS1386)	direction	seal*	Length	Width	Height	location	dia.(mm)**	weight (kg)	number
340	240	175	Supply	Fluid	610	610	500	Side	300	68	1687-1704/1
445	320	272	Supply	Fluid	910	610	500	Side	300	87	1687-1704/2
545	390	370	Supply	Fluid	1210	610	500	Side	300	100	1687-1704/3
340	240	175	Supply	Fluid	610	610	500	End	300	68	1687-1704/4
445	320	272	Supply	Fluid	910	610	500	End	300	87	1687-1704/5
545	390	370	Supply	Fluid	1210	610	500	End	300	100	1687-1704/6
340	240	175	Exhaust	Fluid	610	610	500	End	300	68	1687-1704/7
445	320	272	Exhaust	Fluid	910	610	500	End	300	87	1687-1704/8
545	390	370	Exhaust	Fluid	1210	610	500	End	300	100	1687-1704/9

<sup>#</sup> AS1386 - Capacity @ 0.6m/s face velocity \* Standard petroleum jelly or optional Blu Jel sealing medium. \*\* Spigots are 130mm long. Ceiling opening sizes are 685x685, 985x685, 1285x685.







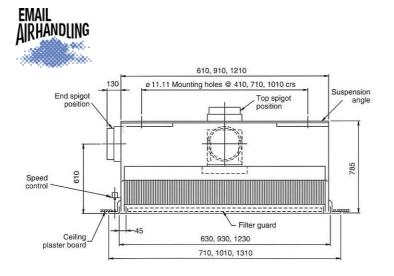


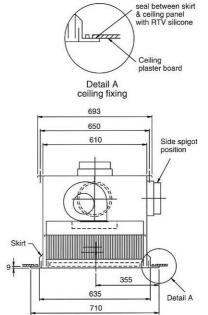
# Engineering data

Capacity	Capacity#	Flow	Filter	Nominal size (mm)			Spigot	Spigot	Installed	Part
(L/s)	(AS1386)	direction	seal*	Length	Width	Height	location	dia.(mm)**	weight (kg)	number
290	290	Supply	Fluid	1210	610	500	End	300	110	1687-1708/1
290	290	Exhaust	Fluid	1210	610	500	End	300	110	1687-1708/2

<sup>#</sup> AS1386 - Capacity @ 0.47m/s face velocity and is restricted to limit noise levels to 50dBA at 1 metre free field \* Standard petroleum jelly or optional Blu Jel sealing medium. \*\* Spigots are 130mm long. Ceiling opening sizes are 685x685, 985x685, 1285x685.

# Standard fluid seal fan filter module (Filter, fan and controls accessible from room)





# Engineering data

Capacity	Capacity#	Flow	Filter	Non	ninal size	(mm)	Spigot	Spigot	Installed	Part
(L/s)	(AS1386)	direction	seal*	Length	Width	Height	location	dia.(mm)**	weight (kg)	number
545	370	Supply	Fluid	1210	610	785	Тор	300	98	1687-1700/1
545	370	Supply	Fluid	1210	610	785	Side	300	98	1687-1700/2
340	175	Supply	Fluid	610	610	785	Тор	300	65	1687-1700/3
340	175	Supply	Fluid	610	610	785	Side	300	65	1687-1700/4
340	175	Supply	Fluid	610	610	785	Top prefilter		65	1687-1700/5
545	370	Supply	Fluid	1210	610	785	Top prefilter		98	1687-1700/6
340	175	Exhaust	Fluid	610	610	785	Side	300	65	1687-1700/7
545	370	Exhaust	Fluid	1210	610	785	Side	300	98	1687-1700/8
445	272	Supply	Fluid	910	610	785	Тор	300	84	1687-1700/9
445	272	Supply	Fluid	910	610	785	Side	300	84	1687-1700/10
545 (fanless	) 370	Ducted	Fluid	1210	610	785	Side	300	73	1687-1701/1

<sup>#</sup> AS1386 - Capacity @ 0.6m/s face velocity \* Standard petroleum jelly or optional Blu Jel sealing medium. \*\* Spigots are 130mm long. Ceiling opening sizes are 685x685, 985x685, 1285x685.



'Blue-Gel' Filter sealing arrangement

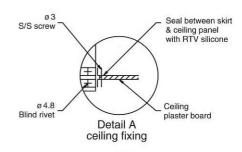
#### Gel-Seal filter frame sealant

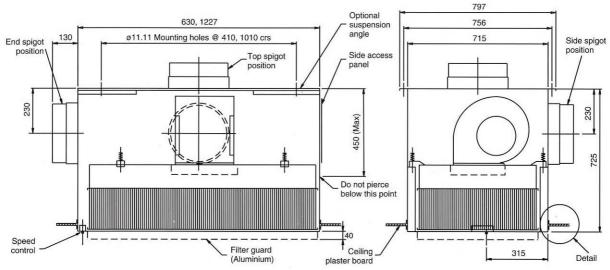
Gel-Seal is a unique, ice-blue silicone gel specifically designed to create and preserve an airtight seal between high-efficiency particulate air filters and their holding frames or housings.

The gel is factory-installed and factory-cured in the perimeter channels channels of filters designed for fluid seal applications. The cured gel has the self-healing qualities of a liquid while retaining the stability and non-flow characteristics of a solid.

These properties are maintained at both high and low temperature extremes and are not lost even when aged continuously at high temperatures. Gel-Seal exhibits excellent bonding characteristics to many materials, it is also highly self-adhesive, allowing knife edges and filter skirts to be cleanly withdrawn. The hydrophobic nature of the gel makes it ideally suited for applications that require long-term sealing against moisture and other atmospheric contaminates.



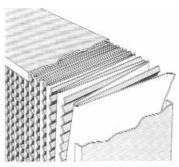




# Engineering data

	-010									
Clean	Capacity#	Flow	Filter	Nominal size (mm)			Spigot	Spigot	Installed	Part
capacity (L/s)	(AS1386)	direction	seal*	Length	Width	Height	location	dia.(mm)**	weight (kg)	number
345	245	Supply	Gasket	630	715	725	Тор	300	61	1687-1520/5
345	245	Supply	Gasket	630	715	725	Side	300	61	1687-1520/6
345	245	Exhaust	Gasket	630	-715	725	Side	300	61	1687-1520/6E
560	475	Supply	Gasket	1227	715	725	Тор	300	91	1687-1520/7
560	475	Supply	Gasket	1227	715	725	Side	300	91	1687-1520/8
345	245	Supply	Gasket	630	715	725	End	300	61	1687-1520/9
560	475	Supply	Gasket	1227	715	725	End	300	91	1687-1520/10
345	245	Supply	Gasket	630	715	725	Both ends	300	61	1687-1520/11
560	475	Supply	Gasket	1227	715	725	Both ends	300	91	1687-1520/12
560	475	Recirc	Gasket	1227	715	725	None		91	1687-1520/13

# AS1386 - Capacity @ 0.6m/s face velocity \*\* Spigots are 130mm long. Ceiling opening sizes are 685x685, 985x685, 1285x685.



Conventional HEPA construction

# **HEPA Media Construction**

The glass-paper filtering medium is pleated into a narrow vee formation and held in place by corrugated aluminium separators inserted between the pleats. This forms the filter element which is bonded into a rigid corrosion-resistant steel frame with all joints encapsulated and sealed in a special urethane elastomer.







NANO-V

F6, F7, F8 & F9 Rating Size: 610x610, 610x305, Depth: 300 Xref: V-Cell, Compact Vee



NANO-P

F6, F7, F8 & F9 Rating Size: 610x610, 610x305, Depth: 25, 50, 100 Xref: P-Pleat



DY Filter

F4 & F5 Rating Size: 610x610, 610x305, 305x508, 508x508, 406x508, 406x635, 508x635 & custom Depth: 25, 50



V-Form

F4 & F5 Rating Size: 610x610, 610x305, 305x508, 508x508, 406x508, 406x635, 508x635 & custom Depth: 50, 100 Xref: Vee-form



Intervee"

95% Rating Size: 610x610, 610x305, Depth: 300



#### Interfold\*

F4 Rating & F5 (Interplus") Size: 610x610, 610x305, 305x508, 508x508, 406x508, 406x635, 508x635, custom Depth: 25, 50, 100 Xref: G-Pleat



Duovee'

F4 & F5 Rating Size: 610x610, 610x305, Depth: 400, 600 Xref: EX, VA320, VA340 Twin cell



#### Fourpeak

F4 & F5 Ratings Size: 610x610, 610x305, Depth: 346



Multipeak"

F4 & F5 Rating Size: 610x610, 610x305, Depth: 570 Xref: TPAC, Tricell



#### Pyracube\*

F4 & F5 Ratings Size: 610x610, 610x305, Xref: EEX, ES Series



#### Pvracone\*

F4 & F5 Rating Size: 610x610, 610x305, Depth: 660 Xref: EX



#### Interpocket\*

F5, F6, F7, F8, F9 Ratings Size: 610x610, 610x305, Depth: 360, 560, 720 Xref: Multi-wedge, Univee



Inter-Firm

F6, F7, F8 & F9 Rating Size: 610x610, 610x305, Depth: 150, 300



#### HEPA /Absolute

99.999%, 99.995% Rating Size: Various standard sizes available. custom available on request Depth: 149, 292

Addresses

**Head Office:** 

19 Saggartfield Road, Minto NSW

Tel: 02 9827 3400 Fax: 02 9827 3466 Email: sales@aesenvironmental.com.au



www.aesenvironmental.com.au



© 2014 Vokes Air Filtration Pty Ltd